Bike Buses and Walking School Buses





Funding for this presentation was made possible by the State of New York. The views expressed in written materials and by speakers and moderators do not necessarily reflect the official policies of the State

What is a bike bus?

An encouragement strategy for safe routes to school (SRTS).

Adult led group of students biking to school together along a predetermined route. Best for older elementary and middle school

aged students.



What is a walking school bus?

An encouragement strategy for safe routes to school (SRTS).

Adult led group of students walking to school together along a predetermined route. Best for elementary and middle school aged

students.



Introduction to SRTS (safe routes to schools)

View webinar




Almost 50% of students walked or biked to school 55 year ago





That number is now estimated at less than 10%.



2009

Why create a bike bus or walking school bus?

Shows some families that active transport is possible

Many students participating increases safety

Closed streets, increased police presence, volunteer adult supervision.

Is a fun school event!











Pre-planning

- 1. Walkability assessment/ walk audit
- 2. Teach bike and pedestrian safety to students

3. Provide bike storage

10 TIPS FOR PLANNING AND LEADING A SUCCESSFUL WALK AUDIT

CREATED BY AMERICA WALKS AND THE NORTHERN VIRGINIA REGIONAL COMMISSION (NVRC)





Decide what you want to accomplish by conducting a walk audit



PICK YOUR PLACE

Choose the route carefully, scout it ahead of time, and make sure everyone will be safe



KEEP IT SHORT

Don't make it too long - a onemile walk audit can easily last an hour with stops for discussion



CURATE YOUR CREW

Identify participants from the neighborhood and others whom you want to recruit as advocates

BRING IN LOCAL LEADERS Invite one or two public officials

such as planners, engineers or

City Council members



GRAB GEAR

Bring along clipboards, printed guides, and pens, as well as a tape measure and a camera

BE UNIVERSAL

Before starting, remind everyone to prioritize safety and to imagine a small child or a person with a disability on this walk (a great tool is to bring a stroller to identify mobility)

TAKE PAUSE

Stop every few blocks to analyze the conditions, make notes, and take photos

CHAT AND ASSESS

At the end, ask everyone to share their "take-aways"



USE TOOLS



Choose a specific guide such as the AARP Walk Audit Tool Kit and send it to participants in advance



Finding adult volunteers

School staff

Parents

Elderly community members

<u>Community partnerships-</u> walking groups, bike advocacy groups, libraries, etc.

Alameda bike bus



Natomas park walking school bus

Every Wednesday an adult-supervised group walks students into school. There is no sign-up necessary, just drop your student off behind the Kohl's parking lot between 7:15 AM and 7:25 AM. Look for our Parent Champion, Victoria Rodrigues in her orange apron and vest.



Us Bus in Arlington, Virginia



Organizing

Creating routes based on:

Surveys to families

Data from walkability assessment

Volunteer availability

Advertising


Incentives



Make your "bus" inclusive for students of all abilities

-Include the word "roll" in advertising

-Check in with students with mobility aids to see what they need to be able to participate




WALK+ROLL to SCHOOL

Caminar o ir en ruedas a la escuela

Wednesday, May 4, 2022 • miércoles 4 de mayo 2022

www.tigard-or.gov/SRTS











Get started!

7. Walk, Bike & Roll to school!



More SRTS from Creating Healthy Schools and Communities

Webinar- Safe Routes to School

Wellness Conference-Slides from GOBike about Walk and Bike to School events

Resources

SRTS Guide: The Walking School Bus: Combining Safety, Fun and the Walk to School (saferoutesinfo.org)

Bike bus world

Safe Routes to School | Safe Routes Partnership

SRTS Curriculum (ny.gov)

Questions?

